Product description

Mobile track mounted impact crusher R1100S














Kormann Rockster Recycler GmbH - Wirtschaftszeile West 2, 4482 Ennsdorf, Austria Tel.: +43 (7223) 81 000, Fax.: +43 (7223) 81 000 329, E-mail: office@rockster.at

www.rockster.at



Application areas of R1100S


The large crusher with compact dimensions

Due to limited disposal possibilities, rising landfill site tipping costs, and the ever increasing shortage of raw material, an improved non-polluting solution is required.

Consequent recycling and the reprocessing of construction debris get more and more important nowadays.

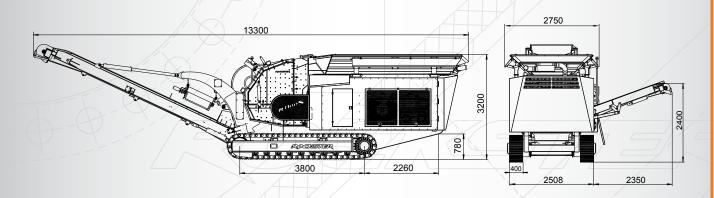
The mobile crushing plants of Rockster guarantee profitable recycling of asphalt, concrete and demolition debris as well as processing of natural stone. The latest model in the product range of Rockster, the mobile track mounted impact crusher R1100S, has already been successfully introduced into the market and ensures best final grain quality.

The R1100S is the optimal solution for recycling and crushing procedures of:





Main dimensions



Transport dimensions: Feeding height: 3,20 m | 10.5 ft

Length: 13,30 m | 43.7 ft

Width: 2,75 m | 9.1 ft

Hight: 3,20 m | 10.5 ft Main discharge belt: \sim 3,5 m | \sim 11.5 ft

Discharge heigth:

Side discharge belt: ~ 2,4 m | ~ 7.9 ft

Transport weight: 32,90 t | 72,600 lbs

Technical details

Maximum flexibility

The Rockster impact crusher guarantees highest performance at a very high crushing ratio. Due to 2 hydraulically adjustable swing-beams, as well as variation of the rotor speed, the final grain can be optimally influenced.

The quality of the hammers is chosen individually, depending on the application and can be used bilaterally.

High quality wear materials ensure reduced wear.



Impact crusher

Inlet opening: 1100 x 720 mm | 44 x 29 in

Impact circle diameter: 1020 mm | 3.35 ft

Rotor equipment: 4 hammers Crushing ratio: 1:10 - 1:50

Performance: up to 400 t/h | 440 st/h

Rotor speed: up to 850 rpm

Weight: 9.100 kg | 20,100 lbs

Drive: hydrostatic

Gap adjustment: fully hydraulic by pressing the

buttons on the machine control



Technical details



Engine:

Drive:

Engine: CAT TIER3 242 kW | 325 hp

VOLVO TIER3 262 kW | 352 hp VOLVO TIER4f 265 kW | 355 hp

electronically regulated

Cylinder:

6

Cooling system: water

The drive system is located at the rear of the machine, enclosed in a sound-proofed housing. For maintenance and service purposes the casing can be opened completely on all sides.

The hydraulic pump for all auxiliary drives (main discharge belt, side discharge belt, vibration chute, crawler gear...) as well as the pump for the hydrostat

are driven via a distributing gear unit which is flangemounted on the drive engine.

The hydrostat activates the crusher via a V-belt drive.

Advantages of the hydrostatic drive:

- individual adjustment of crusher speed
- adjustment of rotating direction possible
- the usual clutch is replaced



Feedhopper:

Material: Hardox 400
Volume: 5 m³ | 6.6 yd³

Feeding length: 4400 mm | 14.5 ft Feeding width: 2500 mm | 8.2 ft Feeding height: 3200 mm | 10.5 ft



Vibration chute with 2-step pre-screening:

Material: Hardox 450

Length pre-screening: 1800 mm | 5.9 ft Width: 1100 mm | 3.6 ft

Type: ZigZag
Option: bar screen
Drive: hydraulic

continuously variable



Bypass:

The switchable chute (Bypass) allows the discharge of the pre-screened material on the side or main discharge belt.

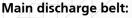
Easy switch via hand gear -

no special assembly necessary!



Technical details





Belt width: 1200 mm | 48 in Discharge height: ~ 3,5 m | ~ 11.5 ft

25° Angle:

Drive: hydraulic, continuously variable

The main discharge belt is lowerable hydrauli-

cally for maintenance & servicing.



Side discharge belt:

Belt width: 650 mm | 26 in Discharge height: ~ 2,4 m | ~ 7.9 ft

Angle: 20°

Drive: hydraulically

The side discharge belt is foldable hydraulically for transport.



Magnetic separator:

Permanent magnet Type:

Belt width: 750 mm | 30 in

Weight: 1350 kg | 2.980 lbs

Drive: hydraulically



Caterpillar crawler:

Tread width: 400 mm | 16 in

slanted

3800 mm | 12.5 ft Wheel base: Surface: triple ribbed pads

Drive: 2-speed hydraulic



Control panel:

Central control/operating unit ensures an easy operation and machine monitoring in connection with a remote control.



Special features



Environmental compatibility:

Reduction of emissions through:

- efficient dust suppression and
- sound-proofed housing







Easy service & ideal accessibility:

The large-scale covers allow an optimal accessability for service and maintenance and furthermore ensure the best ventilation of the drive-unit and the cooler.

Options:



belt weigh scale





water pump



central lubrication



main belt - wear protection



air compressor



sound protection cover



hammer exchange system



Option: Screening system Screenbox RS114 + double functional return/stockpile belt RB95



Defined final grain in one workflow:

The optional screening system - consisting of the compact circular vibrating screen RS114 in combination with the return belt RB95 - is the perfect addition for the track-mounted R1100S for the production of 100 % defined final grain. The components are mounted directly on the main discharge belt and are driven through the additional hydraulic system of the crushing

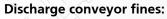


Technical details:

Screen size: 3100 x 1350 mm | 10.2 x 4.5 ft

Standard mesh: 38 mm / 1.5 in Special meshes on demand.

Screenbox hydraulically lowerable!



Belt width: 1200 mm | 48 in Discharge height: ~ 3,2 m | 10.5 ft

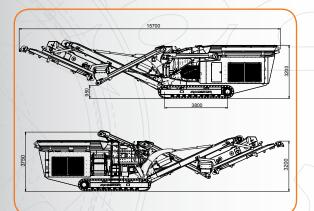
Discharge conveyor oversize grain:

Belt width: 600 mm | 24 in

RB 95 return or stockpile belt:

Belt width: 600 mm | 24 in Discharge height: ~ 3,6 m | 12.0 ft





Transport dimensions R1100S + RS114 + RB95:

15,70 m | 51.6 ft Length: Width: 2,99 m | 9.9 ft Height: 3,20 m | 10.5 ft Total weight: 37,10 t | 81,800 lbs



General information

The company

The company Kormann Rockster Recycler GmbH specializes in the development and production of mobile crushing and screening systems. The Rockster-team consists exclusively of long-time market insiders, each bringing years of experience into perfecting the Rockster design concept, as well as being personally available to share their expertise with customers.

Customer orientation and maximum customer care is the ultimate ambition of all Rockster products and services.

The key criteria specified by Rockster are maximum performance and quality, operating and maintenance friendliness as well as easy transportation due to compact dimensions and low weight.

The ROCKSTER concept

RELIABILITY - maximum reliability due to the highest product quality standards.

OPERATING EFFICIENCY - higher operational efficiency due to the transport dimensions (easy transport – no special permits in many cases), simple maintenance and handling.

CAPACITY - higher production capacity as a result of special high-speed rotor and enormous power reserves for the drive systems.

KNOWLEDGE - many years of practical experience in advanced machine design creates tremendous value for customers.

SERVICE - round-the-clock service and support is the company hallmark, with rapid response and immediate availability of spare and wear parts.

TECHNOLOGY - using industry-standard brand components assures adherence to the highest technical standard.

ENVIRONMENT FRIENDLY - engineered to meet the highest environmental standards with the installation of low-pollution engines and complex sound suppression systems.

REVENUE - designed to meet customers' revenue and return-on-investment requirements due to low investment and operating costs, plus the unique advantages of the DUPLEX system – maximizing machine utilization with multiple crusher capabilities on one carrier.

www.rockster.at

Print and punctuation errors excepted. Content is subject to change without notice

RECYCLER ®